



# PINETRE HILL

A DESIRED LOCALE, ELEVATED BY NATURE, HONED TO PERFECTION.

Simplified Factsheet (Part 2)





#### UNIT MIX

Unit Type	No. of Units	Area Range (sqm)	Area Range (sqft)
1-Bedroom + Study	22	50	538
2-Bedroom	45	65 & 79	700 & 850
2-Bedroom Premium	113	71, 72 & 85	764, 775 & 915
2-Bedroom Premium + Study	68	74	797
3-Bedroom	68	90, 108 & 109	969, 1,163 & 1,173
3-Bedroom Premium + Study	91	113 & 132	1,216 & 1,421
4-Bedroom Deluxe (with Private Lift)	45	120 & 138	1,292 & 1,485
4-Bedroom Premium (with Private Lift)	45	136 & 155	1,464 & 1,668
5-Bedroom Premium (with Private Lift)	22	161	1,733
Penthouse	1	267	2,874
Total	520		






# Key Unique Selling Points (USPs)

An Elevated Sanctuary with Magnificent Views:	Panoramic views of surrounding lush greenery, Bukit Timah Nature Reserve to the North and the city skyline to the South-East.	
Refined Lifestyle which Balances Nature & Abundance of Amenities :	Nestled within one of Singapore's most exclusive private residential enclaves in Mount Sinai/Pandan Valley in District 21, with Clementi Forest and the upcoming Clementi Nature Trail right at your doorstep.  Seamless accessibility to a wide range of retail and lifestyle amenities. Within 5 to 15 minutes' drive to shopping, dining and entertainment options such as Jelita Shopping Centre, Clementi Mall, Holland Village, The Star Vista, Rochester Mall, Dempsey Hill and Orchard Road Shopping Belt.	
Proximity to Reputable Educational Institutions:	Henry Park Primary School and Pei Tong Primary School are within 1km radius.  Methodist Girls' School, Nan Hua High School, NUS High School, Anglo-Chinese Junior College, Singapore Polytechnic, Ngee Ann Polytechnic and NUS are all within easy reach.	
Excellent Connectivity:	15 minutes' walk to Dover MRT (East-West Line). One MRT stop to Clementi MRT (Interchange to future Cross Island Line) and to Buona Vista MRT (Interchange to Circle Line). Well connected to major roads and expressways such as Holland Road, Clementi Road and Ayer Rajar Expressway (AYE) and Pan Island Expressway (PIE).	
Near to Vibrant Business Hubs:	Within 10 minutes' drive to one-north Business Park, Singapore Science Park I & II and future Dover Knowledge District which houses well-known leading companies in key growth sectors from biomedical sciences, info-communications technology, media and start-ups as well as science & research institutes.	





An Elevated Sanctuary with Magnificent Views





## Refined Lifestyle Which Balances Nature & Abundance of Amenities







## Proximity to Reputable Educational Institutions

Henry Park Primary School within 1km radius Pei Tong Primary School

Pei Hwa Presbyterian

**Primary School** 

Methodist Girls' School

Nan Hua High School

**NUS High School** 

Singapore Polytechnic

Ngee Ann Polytechnic

National University of Singapore

within 1km radius within 2km radius

within 2km radius

within 2km radius

within 2km radius

within 2km radius


within 2km radius

within 3km radius



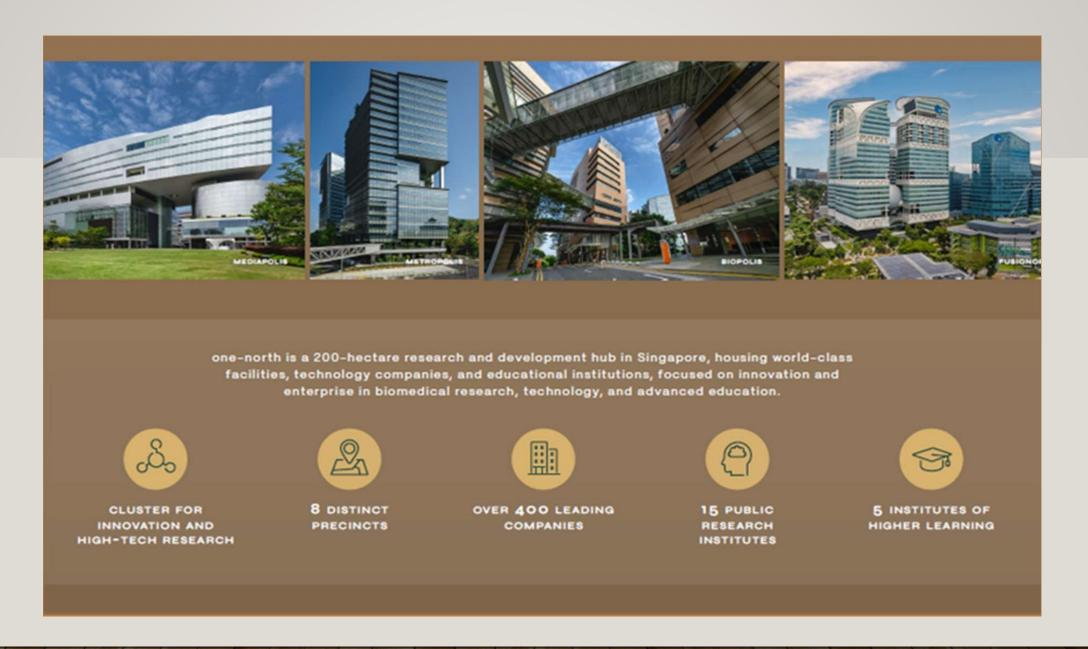
## **Excellent Connectivity**








#### Near to Vibrant Business Hubs





With the residential towers occupy only 12% of site area, leaving 88% dedicated to lush landscape and facilities, the 'close to nature' setting in Pinetree Hill offers an attractive and strong work-life balance proposition for home owners.







